Fund Factsheet

Schroder Global Sharia Equity Fund (USD)

All data expressed as of 30 December 2024, unless otherwise stated.

d Category: Equity

2.94%

2.92%

2.92%

Effective Date

11 December 2015 **Effective Statement** S-602/D.04/2015 Launch date 22 February 2016 Currency USD Unit Price (NAV per Unit) USD 1.8153 Fund Size USD 54,655,328 **Minimum Initial Subscription** USD 10,000 (Not applicable if subscription is made via Mutual Fund Selling Agent). Number of Offered Units 1,000,000,000 Valuation Period Daily **Subscription Fee** Maximum 2.5% **Redemption Fee** Maximum 1% **Switching Fee** Maximum 1% **Management Fee** Maximum 2.5% p.a. **Custodian Bank** Citibank NA, Indonesia

Custodian Fee Maximum 0.25% p.a.

ISIN Code IDN000225000

Bloomberg Ticker SCHGESF IJ

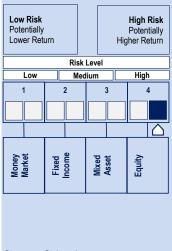
Benchmark **DJIM Index**

Main Risk Factor

Market Risk and Risk of **Decreasing Investment Value**

Exchange Rate Risk **Risk of Liquidity** Risk of Dissolution and Liquidation **Risk of Foreign Securities**

Risk Level



About Schroders

PT. Schroder Investment Management Indonesia ("PTSIMI") is a 99% owned subsidiary of Schroders Plc. headquartered in the United Kingdom. Schroders started its investment management business in 1926 and managed funds approximately USD 978.1 billion (as of June 2024) for its clients worldwide. PT. SIMI manages funds aggregating IDR 61.04 trillion (as of December 2024) for its retail and institutional clients in Indonesia including pension funds, insurance companies and social foundations. PTSIMI is licensed and supervised by the Financial Services Authority (OJK) based on decree no. KEP-04/PM/MI/1997 dated 25 April 1997.

Investment Objective

The fund aims to provide capital growth primarily through investment in Shariah-compliant equity securities of companies worldwide.

Investment Policy		Asset Allocation as of Reporting Date				
Sharia Equities	80 - 100%	Sharia Equities	97.03%			
Sukuk and/or Sharia Money Market	0 - 20%	Sukuk and/or Sharia Money Market	2.97%			
Top Holdings ALPHABET INC (Sharia Equ	lity)		4.44%			
AMAZON.COM INC (Sharia		4.33%				
APPLE INC (Sharia Equity)			3.98%			
META PLATFORMS INC (SI	haria Equity)		2.97%			
MICROSOFT CORP (Sharia	Equity)		6.74%			
NVIDIA CORP (Sharia Equit	y)		6.07%			
SAP SE (Sharia Equity)			2.94%			

Investment Performance

VISA INC (Sharia Equity)

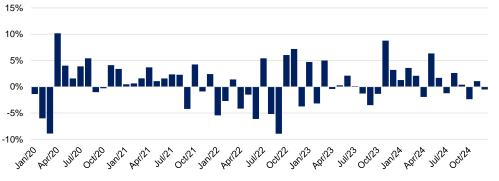
UNILEVER PLC (Sharia Equity)

Period	1 Month	3 Month	6 Month	YTD	1 Year	3 Year	5 Year	SI ^
Fund	-0.52%	-1.84%	-0.13%	13.42%	13.42%	7.05%	42.02%	81.53%
Benchmark	-0.89%	-0.34%	3.31%	13.58%	13.58%	7.96%	51.45%	131.25%
The Best Monthly Return	10.17%	10.17% (Apr-20)					^ Sinc	e Inception
The Worst Monthly Return	-8.94%	-8.94% (Sep-22)						

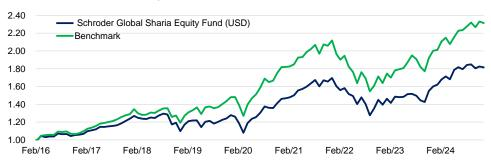
Benchmark performance is calculated net of tax, where capital gain is adjusted with a tax factor equals to the Indonesian corporate income tax rate.

Monthly Returns During the Last 5 Years

SCHNEIDER ELECTRIC SE (Sharia Equity)



Unit Price Movement Since Inception



Source: Schroders.

Award



About Custodian Bank

Citibank NA, Indonesia ("Citibank") is a branch office of Citibank NA, a banking institution domiciled and having its headquarter in USA. Citibank has a license from the OJK to operate as a custodian in the capital market based on Bapepam Chairman Decision No. Kep-91/PM/1991 dated 19 October 1991. Citibank is registered and supervised by the OJK.

MORE INFORMATION IS AVAILABLE IN THE FUND'S PROSPECTUS, WHICH IS AVAILABLE AT WWW.SCHRODERS.CO.ID

BASED ON THE PREVAILING OJK REGULATION, SUBSCRIPTION, SWITCHING AND REDEMPTION CONFIRMATION LETTERS ARE VALID PROOF OF MUTUAL FUND UNITS OWNERSHIP, WHICH ARE ISSUED AND DELIVERED BY THE CUSTODIAN BANK. INVESTMENT THROUGH MUTUAL FUNDS CONTAINS RISK. PRIOR TO INVESTING IN MUTUAL FUND, PROSPECTIVE INVESTORS MUST READ AND UNDERSTAND THE PROSPECTUS. PAST PERFORMANCE DOES NOT GUARANTEE/REFLECT INDICATIONS OF FUTURE PERFORMANCE. THE INDONESIAN FINANCIAL SERVICES AUTHORITY (OJK) MAKES NO STATEMENT OF APPROVAL OR DISAPPROVAL OF THIS INSTRUMENT, NOR EXPRESSING THE ACCURACY OR ADEQUACY OF THE CONTENTS OF THIS MUTUAL FUND PROSPECTUS. ANY STATEMENT CONTRARY WITH THESE MATTER IS AN ILLEGAL ACT.

Mutual fund is a capital market product and is not issued by Mutual Fund Selling Agent/banks. Mutual Fund Selling Agent is not responsible for the demands and risks of managing the mutual fund portfolio carried out by PT Schroder Investment Management Indonesia ("PTSIMI"). This fund factsheet does not replace the Mutual Fund Prospectus and has been prepared by PTSIMI for information purposes only and is not an offer to buy or a request to sell. All information contained in this document is presented correctly. If necessary, investors are advised to seek professional opinion before making investment decisions. Past performance is not necessarily a guide to future performance, nor are estimates made to give an indication of future performance or trends. PTSIMI as the Investment Manager is registered and supervised by the OJK.



Facebook: Schroders Indonesia Youtube: Schroders Indonesia LinkedIn: Schroders

